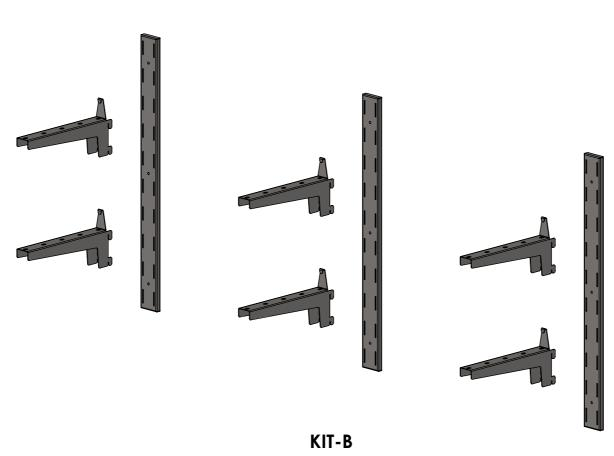
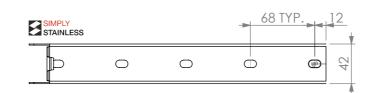
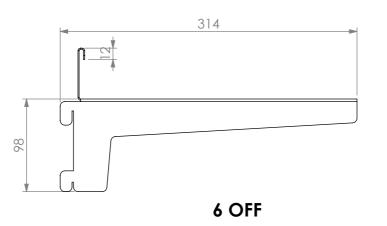


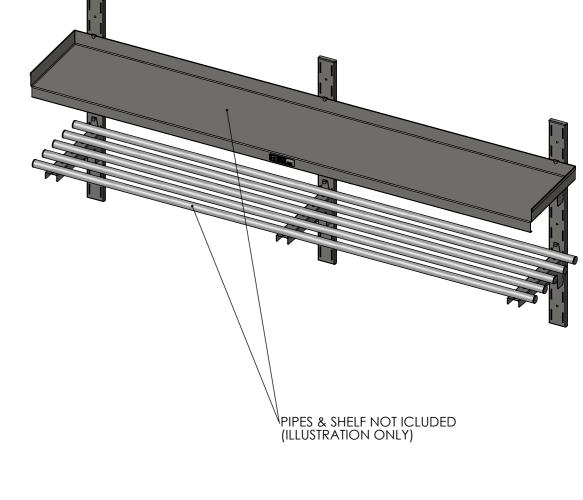
**SECTION A-A** 







TWO TIER ADJUSTABLE WALL SHELF KIT B TO SUIT WALL/PIPE SHELF SIZE 1800mm, 2100mm. 10/11-2400 REQUIRES 2x KIT A.





Modular Sinks, Tables & Shelving
COPYRIGHT © 2023

This drawing is the property of CI GROUP PTY LTD.
Tradings as SIMPLY STAINLESS and It may not be
copied, reproduced or modified in whole or in part
without prior written permission of CI GROUP PTY
LTD. SIMPLY STAINLESS reserves the right to
change specification and design without notice.

## KIT B TWO TIER ADJUSTABLE WALL SHELF KIT

SIZE: A3

## **CONSTRUCTION NOTES**:

- 1. MADE FROM 1.2mm STAINLESS STEEL. 2. SUITS SOLID AND PIPE SHELF.

